Implementing the first national survey for postgraduate research (PGR) students

European Quality Assurance Forum 2018

Sean O'Reilly

Technological Higher Education Association

Lewis Purser

Irish Universities Association



Context: Irish higher education system



- ☐ 7 universities
- ☐ 14 institutes of technology
- ☐ Colleges of education & smaller institutions
- ☐ Private HE providers
- ☐ National Strategy for Higher

 Education to 2030



Development of first national survey(s)

Recommendation of *National Strategy for HE to 2030* 2013 pilot national student survey for taught students (first, final year undergraduate, taught postgraduate) All state-funded institutions 163,000 total responses from 2013 to 2018 (28% national response rate in 2018) ■ Based on international best practice (US National Survey of Student Engagement, "NSSE" -derivatives in Ireland, UK, China, South Africa, Denmark)

Governance and management by collaborative partnership



National collaborative partnership

□ Funded by state policy & funding body (HEA) as shared service for institutions under HEA remit
 □ Co-sponsored by institutions' representative bodies and national students' union
 □ Partnership and working groups supported by project manager & contracted external company for technical delivery of survey / return of data

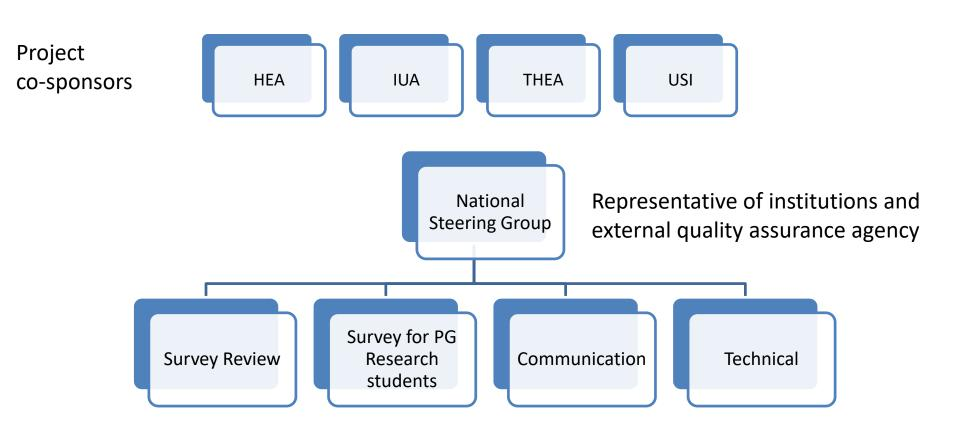
Data returned **confidentially** to individual institutions

Collaboration has achieved more than individual actors could

STUDENT

SURVEYIE

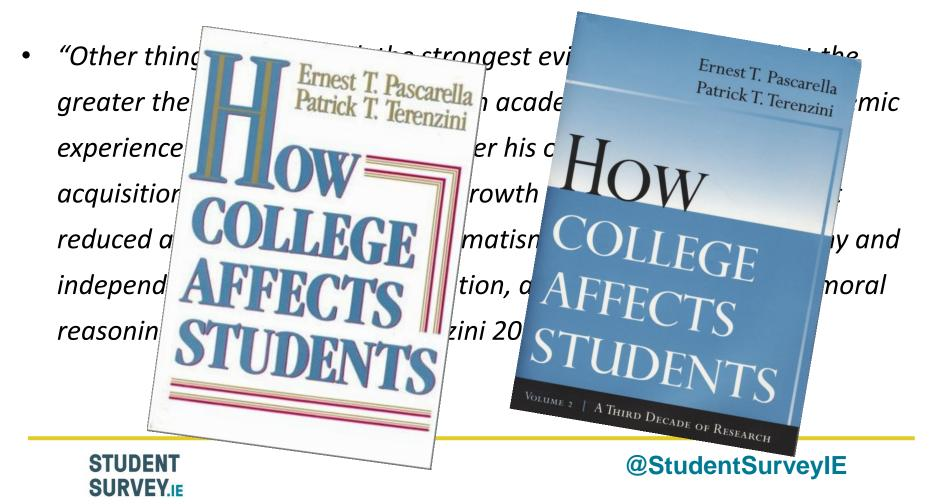
Collaborative partnership






Based on effective practice

Why focus on engagement, not satisfaction?



Postgraduate Research – the context





Pilot: process & sections ("aspects")



Questions on each of these "Aspects" with closed responses (disagree -> agree) – commonly 4 such questions, plus one open text for each aspect

- Research Infrastructure and Facilities
- Supervision
- Research Culture
- Progress and Assessment
- Research Skills
- Other Transferable Skills

- Responsibilities and Supports
- Motivations
- Career Aspirations
- Overall Experience



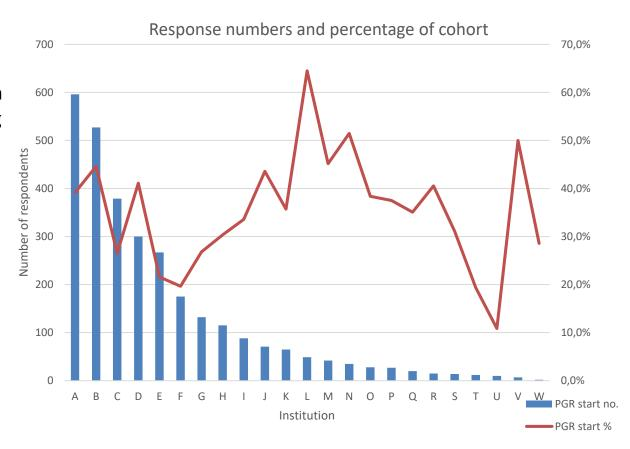
Respondents and response rates

National response rate 32.5%

24 participating institutions with (starting) response rates ranging from 10.9% to 64.5%

Important distinction between number of respondents and percentage of target cohort

Respondents in "smaller" research settings still contribute to the national data set





Current status

- ☐ 32.5% national response for pilot
- ☐ Anonymous aggregate data returned to institutions
- ☐ National report to be published November 2018
- ☐ First "non-pilot" fieldwork in 2019
- ☐ The transparency challenge

Discussion

- ☐ Advantages / disadvantages of approach taken in Ireland?
- ☐ Do similar instruments exist in your system? Why / why not? What lessons can be learned?
- ☐ How to balance return of detailed data vs. student confidentiality?

Thank you – further information

- □ <u>www.studentsurvey.ie</u> / @StudentSurveyIE
- ☐ Lewis Purser, Irish Universities Association,
 - lewis.purser@iua.ie
- ☐ Sean O'Reilly, Technological Higher Education

Association, sean.oreilly@thea.ie